# The Essential Guide to Heavy Metal Rock Guitar: Learn How to Play Heavy Metal


Welcome to the ultimate guide to playing heavy metal rock guitar. This comprehensive resource is designed for aspiring guitarists who want to conquer the exhilarating world of heavy metal music. Whether you're a complete novice or an experienced player looking to refine your skills, this guide will provide you with the knowledge and techniques you need to become a proficient heavy metal shredder.

### **Palm Muting**

Palm muting is a fundamental technique in heavy metal guitar, used to create the distinctive rhythmic thumping sound. To perform palm muting, place the fleshy part of your picking hand palm over the strings, just behind the bridge. This effectively mutes the strings, creating a percussive effect.

#### **Power Chords**

Power chords are the building blocks of heavy metal riffs. They consist of only the root and fifth notes of a chord, played with a distorted sound. To play a power chord, fret the root note on the low E string and the fifth note two strings above, either on the A or D string.



Heavy Metal Rhythm Guitar: The Essential Guide to Heavy Metal Rock Guitar (Learn How to Play Heavy

Metal Guitar) by Joseph Alexander

Language : English
File size : 7259 KB
Text-to-Speech : Enabled

Screen Reader : Supported
Enhanced typesetting : Enabled
Word Wise : Enabled
Print length : 133 pages
Lending : Enabled



## **Tremolo Picking**

Tremolo picking involves rapidly alternating between two notes, creating a shimmering, ethereal sound. To perform tremolo picking, use a fast alternate picking motion, keeping your picking hand relaxed and close to the strings.

#### **Scales and Modes**

Scales and modes provide the melodic foundation for heavy metal solos. Common scales used include the minor pentatonic scale, the major scale, and the natural minor scale. Modes, such as the Dorian and Phrygian modes, add a distinctive character to solos.

# **Bending**

Bending involves raising or lowering the pitch of a note by pushing or pulling the string. In heavy metal, bends are often used to create expressive slides and vibrato effects. To perform a bend, gently push or pull the string behind the fret and release it to return to the original pitch.

### **Electric Guitar**

A solid-body electric guitar is the cornerstone of heavy metal guitar. Choose a guitar with a humbucking pickup configuration, as these pickups provide

the thick, distorted sound characteristic of the genre.

### **Amplifiers and Effects**

A high-gain amplifier is essential for creating the heavy metal sound. Distortion pedals, such as overdrive and fuzz pedals, further enhance the gain and add unique sonic textures. Other effects, such as delay and reverb, can be used to add depth and ambiance to your playing.

# **Strings**

Heavy gauge strings, typically ranging from .010 to .013, are commonly used in heavy metal guitar to withstand the aggressive playing style and provide a punchy tone.

Mastering the following songs will provide a solid foundation in heavy metal guitar:

- Black Sabbath "Iron Man"
- Metallica "Enter Sandman"
- Iron Maiden "The Trooper"
- Judas Priest "Breaking the Law"
- Megadeth "Symphony of Destruction"

### **Practice Regularly**

Consistent practice is crucial for improving your guitar playing skills. Aim to practice at least 30 minutes each day, focusing on specific techniques and songs.

#### **Learn from Professionals**

Take guitar lessons from an experienced heavy metal guitarist to accelerate your learning and refine your technique. Online guitar lessons can also be a convenient and affordable way to access expert guidance.


#### **Listen to Your Favorite Bands**

Listening to heavy metal music is an excellent way to improve your ear and learn from the greats. Pay attention to the techniques and sounds used by your favorite guitarists.

#### Join a Band

Playing with other musicians in a band can provide invaluable experience and help you develop your stage presence and teamwork skills.

Embarking on the journey of heavy metal guitar playing can be both exhilarating and challenging. By mastering the essential techniques, investing in the right gear, and immersing yourself in the music, you can unlock the secrets of this electrifying genre and become a proficient heavy metal shredder. Remember, with dedication and passion, you can conquer the fretboard and unleash your inner rockstar.



Heavy Metal Rhythm Guitar: The Essential Guide to Heavy Metal Rock Guitar (Learn How to Play Heavy

Metal Guitar) by Joseph Alexander

★ ★ ★ ★4.5 out of 5Language: EnglishFile size: 7259 KB

Text-to-Speech : Enabled
Screen Reader : Supported
Enhanced typesetting : Enabled

Word Wise : Enabled


Print length : 133 pages Lending : Enabled





# Big Data and the Future of Entertainment: A Comprehensive Exploration

The entertainment industry is undergoing a profound transformation driven by the explosive growth of big data. With vast amounts of data available on...



# **Essays on Love Affair: Unveiling the Alchemy of Human Connection**

Love, an emotion as ancient as time itself, has inspired countless works of art, literature, and music throughout history. Its captivating and elusive nature...